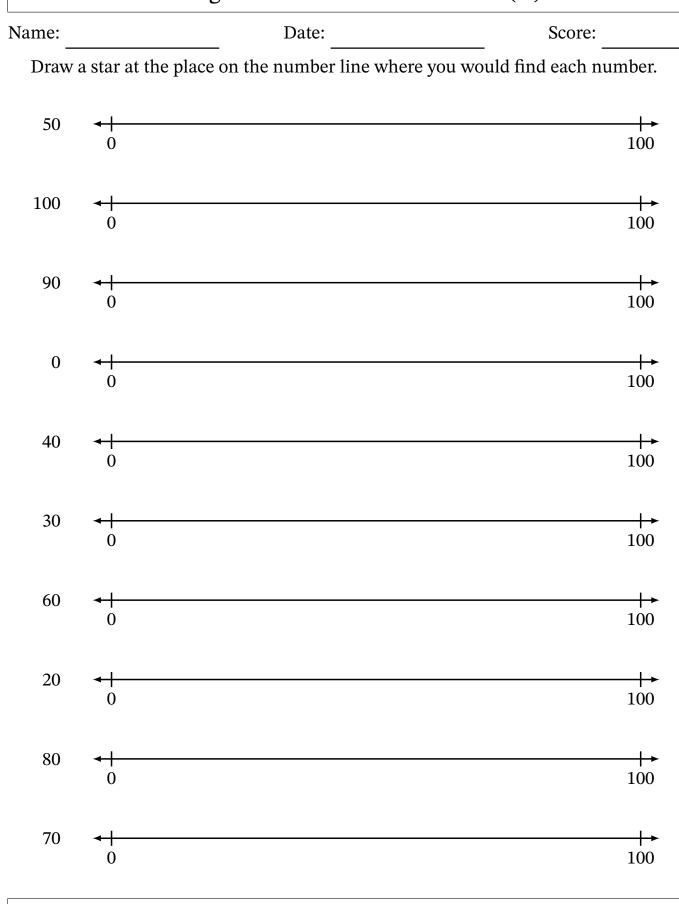
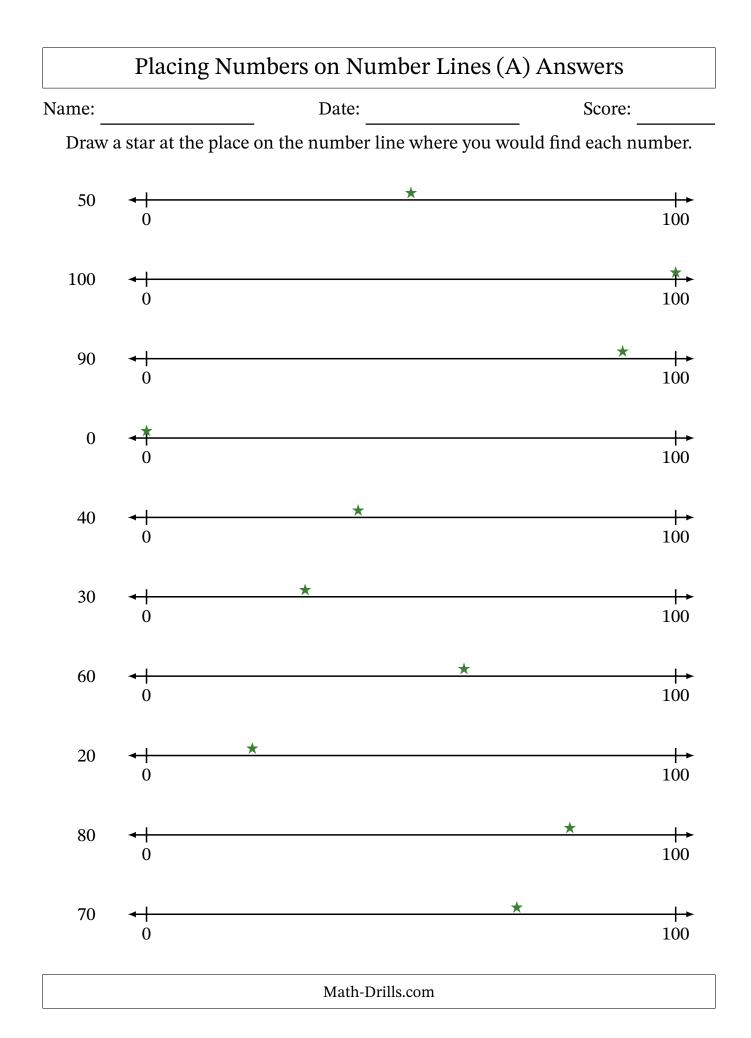
Placing Numbers on Number Lines (A)



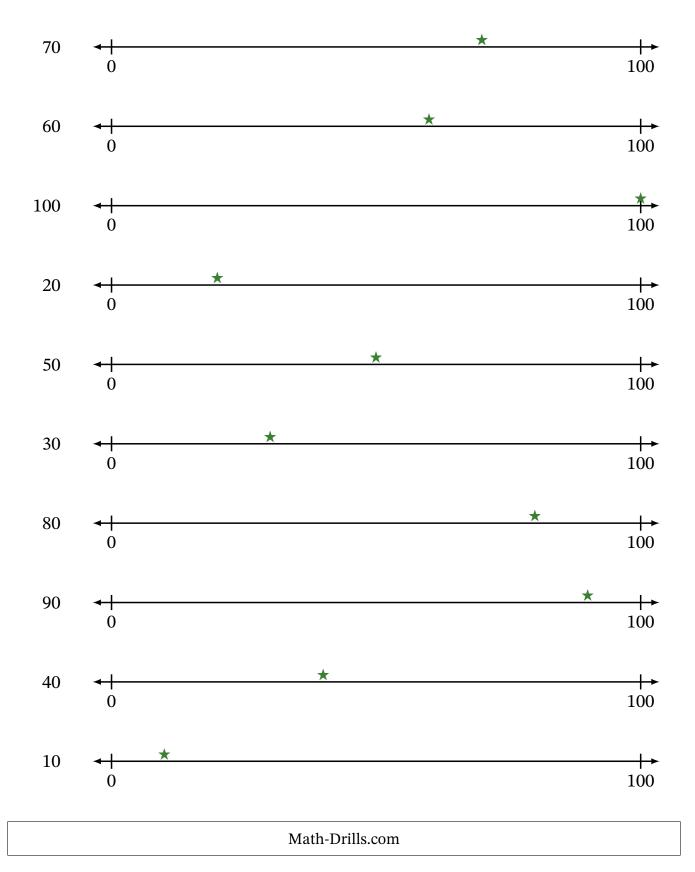


Placing Numbers on Number Lines (B)

Name:	Dates	Score:
Draw	a star at the place on the numbe	er line where you would find each number.
70	∢ 0	► 100
60	∢ 0	+► 100
100	∢ 0	 100
20	∢ 0	 100
50	< 0	 100
30	<mark>∢ </mark> 0	+► 100
80	<mark>∢ </mark> 0	+→ 100
90	< 0	↓ 100
40	∢ 0	+→ 100
10	< 0	↓ 100

Placing Numbers on Number Lines (B) Answers





Placing Numbers on Number Lines (C)

Name:	Date:	Score:
Draw	a star at the place on the number	line where you would find each number.
50	∢ 0	+→ 100
70	<mark>∢ </mark> 0	↓ 100
80	∢ 0	↓ 100
20	∢ 0	↓ 100
90	∢ 0	↓ 100
60	∢ 0	↓ 100
0	∢ 0	↓ 100
30	∢ 0	 100
100	∢ 0	<u>↓</u> 100
40	∢ 0	+► 100

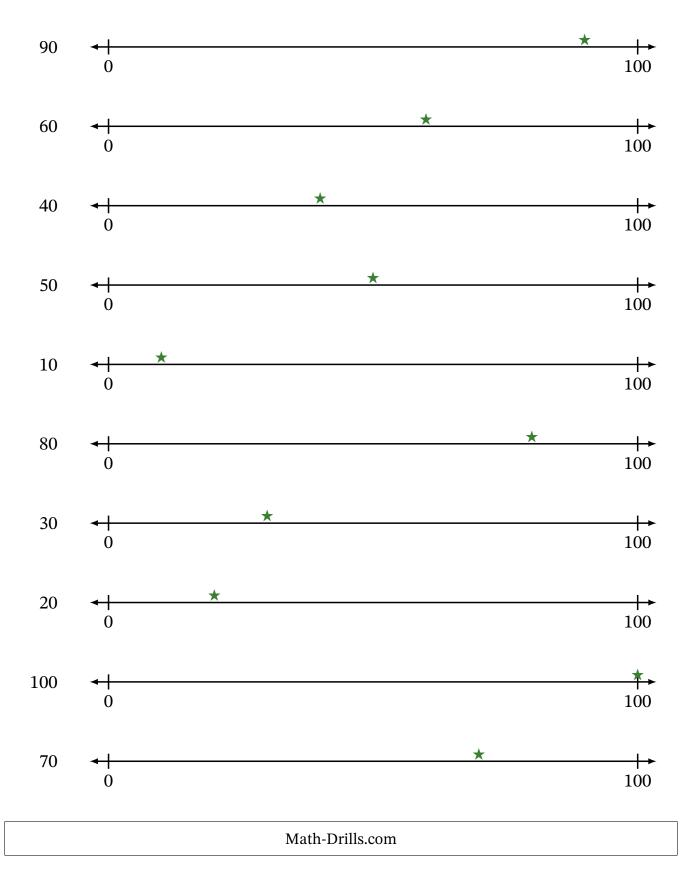
Placing Numbers on Number Lines (C) Answers Date: Name: Score: Draw a star at the place on the number line where you would find each number. \star 50 +→ 0 100 \star +→ 70 ◄+ 100 0 \star 80 +→ 0 100 \star 20 ┼► 100 0 * 90 ┝ 0 100 \star 60 0 100 0 ┼► 100 0 \star 30 +► ╈ 0 100 **★**→ 100 ╈ 0 100 +> 40 0 100

Placing Numbers on Number Lines (D)

Name:	Date:	Score:
Draw	a star at the place on the number li	ne where you would find each number.
90	↓ 0	► 100
60	< 0	↓ 100
40	↓ 0	+► 100
50	< <mark>↓</mark> 0	↓ 100
10	↓ 0	+→ 100
80	< 0	→ 100
30	< 0	→ 100
20	< 0	+► 100
100	 ↓ 0 	↓ 100
70	∢ 0	 ► 100

Placing Numbers on Number Lines (D) Answers

Name: Date: Score:

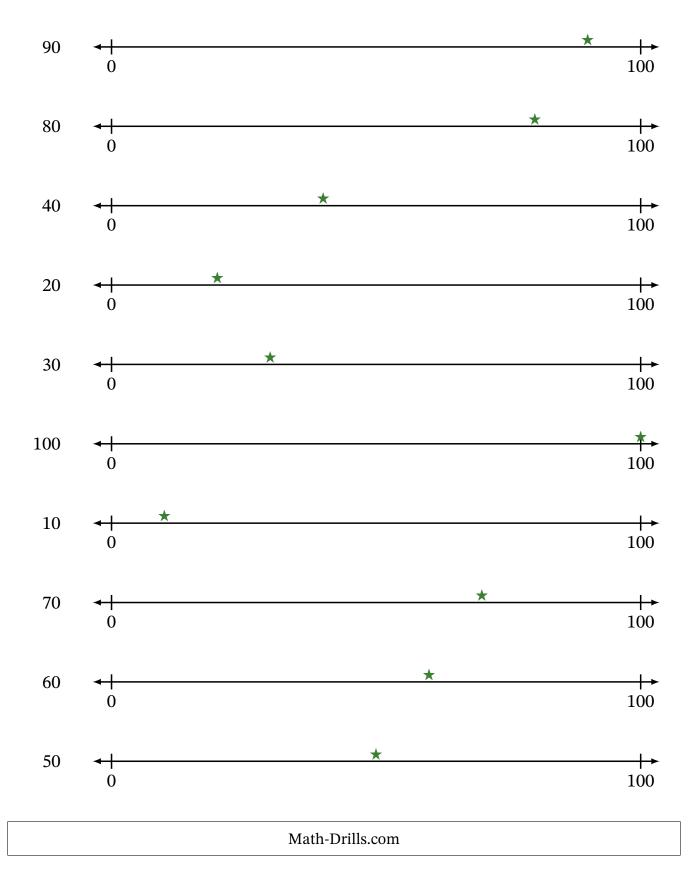


Placing Numbers on Number Lines (E)

Date: Name: Score: Draw a star at the place on the number line where you would find each number. ┝ ┝ ◄+ ┼► ┼╼ ┼╼ ┝ ┼► ┼► ╈ ┼╼ ┼►

Placing Numbers on Number Lines (E) Answers

Name: Date: Score:

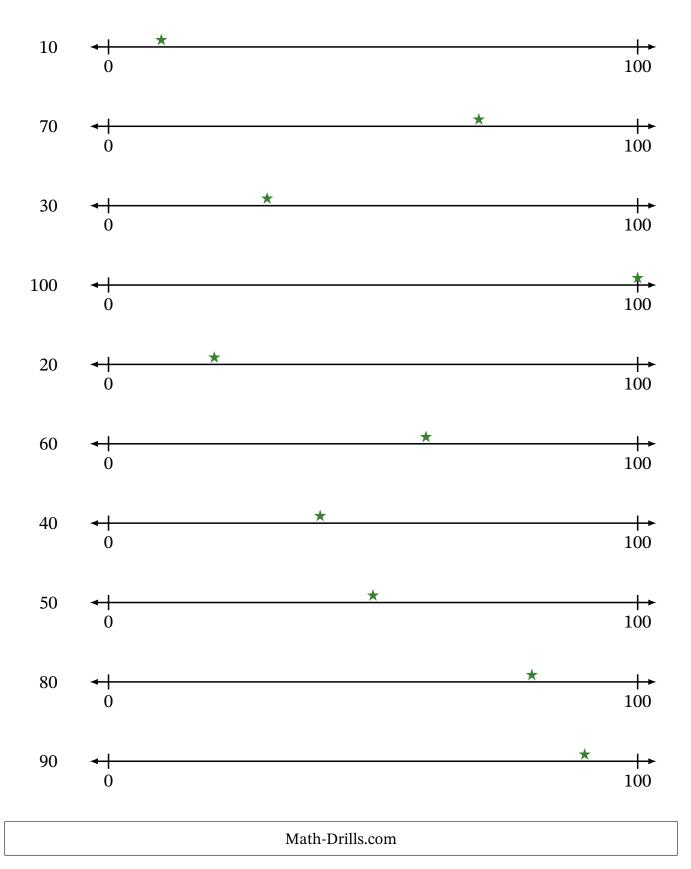


Placing Numbers on Number Lines (F)

Name:		Date:	Score:
Draw	a star at the place on	the number line where	you would find each number.
10	< 0		 → 100
70	< 0		+► 100
30	∢ 0		↓→ 100
100	∢ 0		↓→ 100
20	< 0		↓→ 100
60	↓ 0		→ 100
40	↓ 0		→ 100
50	< 0		 → 100
80	< 0		 → 100
90	< 0		 → 100

Placing Numbers on Number Lines (F) Answers

Name: Date: Score:



Placing Numbers on Number Lines (G)

Name:	Date	: Score:
Draw	a star at the place on the number	er line where you would find each number.
20	< 0	100
90	↓ 0	↓ 100
100	↓ 0	↓ 100
10	↓ 0	↓ 100
40	↓ 0	↓ 100
80	↓ 0	 100
30	< 0	↓ 100
60	< 0	→ 100
70	∢ 0	↓ 100
50	← 0	↓ 100

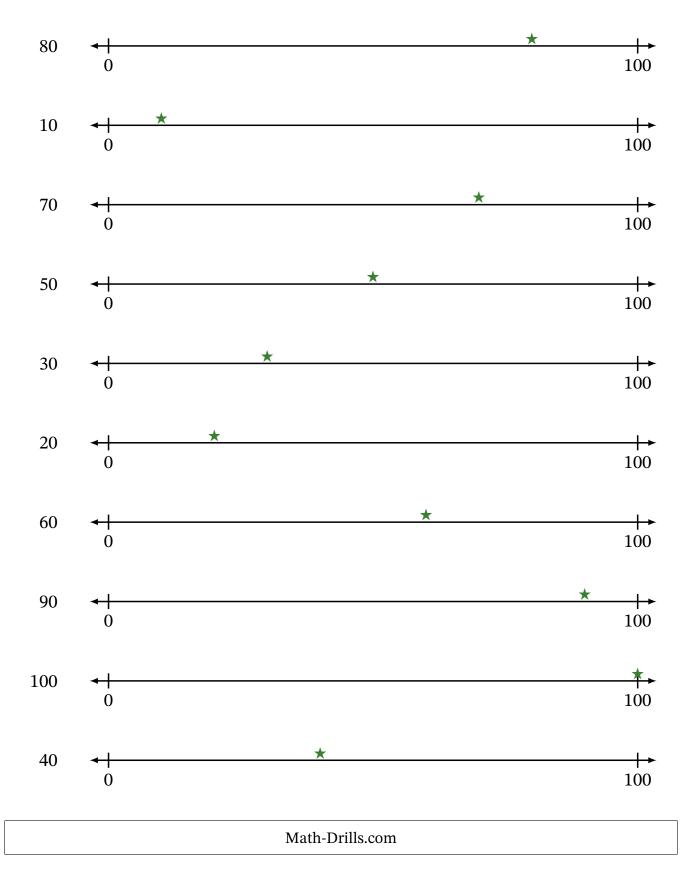
Placing Numbers on Number Lines (G) Answers Date: Name: Score: Draw a star at the place on the number line where you would find each number. \star 20 ┝ 0 100 _____ \star 90 +> ◄+ 100 0 100 ≛► . 0 100 ★ 10 ┼► 100 0 \star 40 +→ 0 100 \star 80 100 0 \star 30 +→ 100 0 \star 60 +→ ╉ 0 100 \star +> 70 ╉ 0 100 \star 50 ┼► 0 100 Math-Drills.com

Placing Numbers on Number Lines (H)

Name:		Date:	Score:
Draw	a star at the place on the	number line where you wo	ould find each number.
80	< 0		 → 100
10	< 0		↓ 100
70	∢ 0		↓ 100
50	< 0		 ► 100
30	∢ 0		↓ 100
20	∢ 0		↓ 100
60	∢ 0		↓ 100
90	↓ 0		↓ 100
100	↓ 0		→ 100
40	< 0		 → 100

Placing Numbers on Number Lines (H) Answers

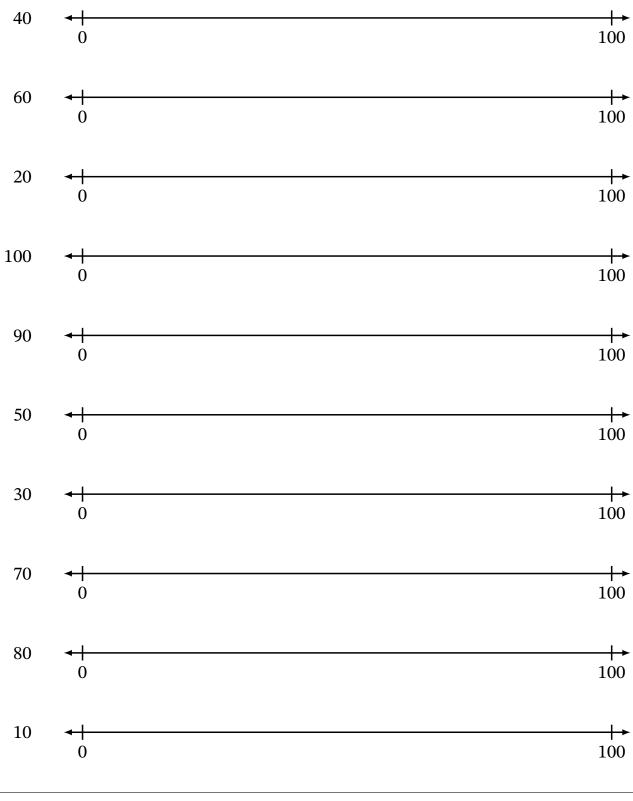
 Name:
 Date:
 Score:

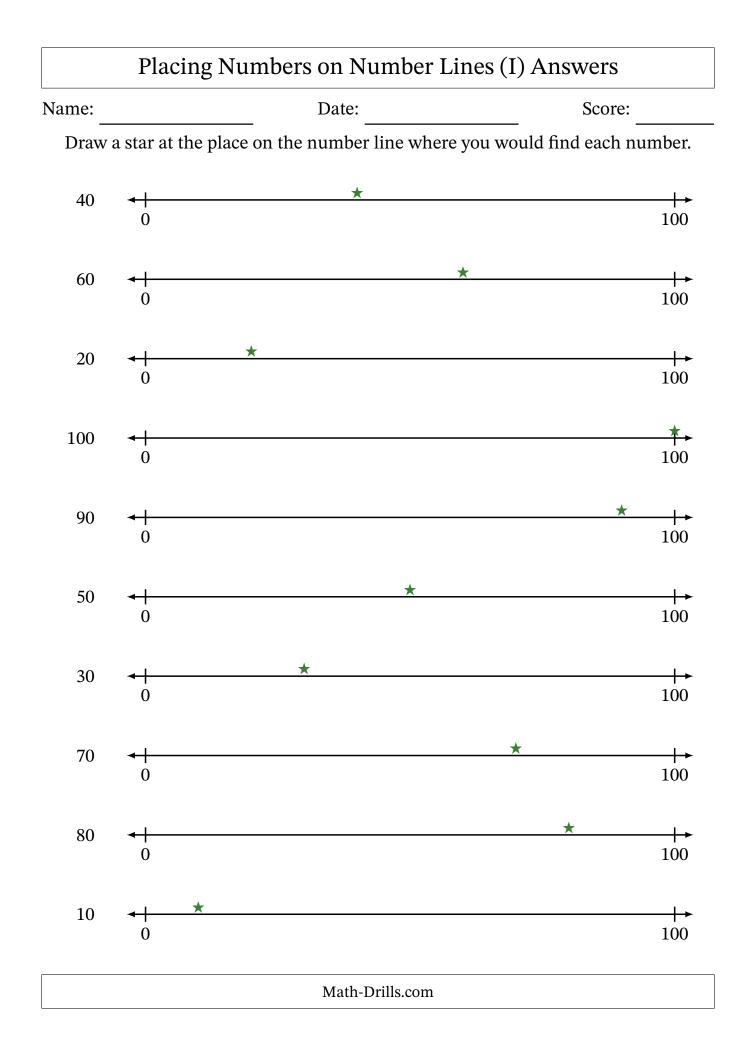


Placing Numbers on Number Lines (I)

Name:	Date:	Score:

Draw a star at the place on the number line where you would find each number.





Placing Numbers on Number Lines (J) Date: Name: Score: Draw a star at the place on the number line where you would find each number. ┝ +→ ◄+ ┼► ┼╼ ┼╼ ┝ ┼► ┼► ╈ ┼► ┼►

Placing Numbers on Number Lines (J) Answers Date: Name: Score: Draw a star at the place on the number line where you would find each number. ★► 100 0 100 \star +→ 50 ◄+ 100 0 \star 60 +► ╉ 0 100 \star 90 ┼► 100 0 \star 40 ┝ 0 100 20 ┝ 0 100 ★ 10 ╊ 100 0 \star 30 +→ ╉ 0 100 \star +► 70 ╉ 0 100 ★ 80 ┼► 0 100